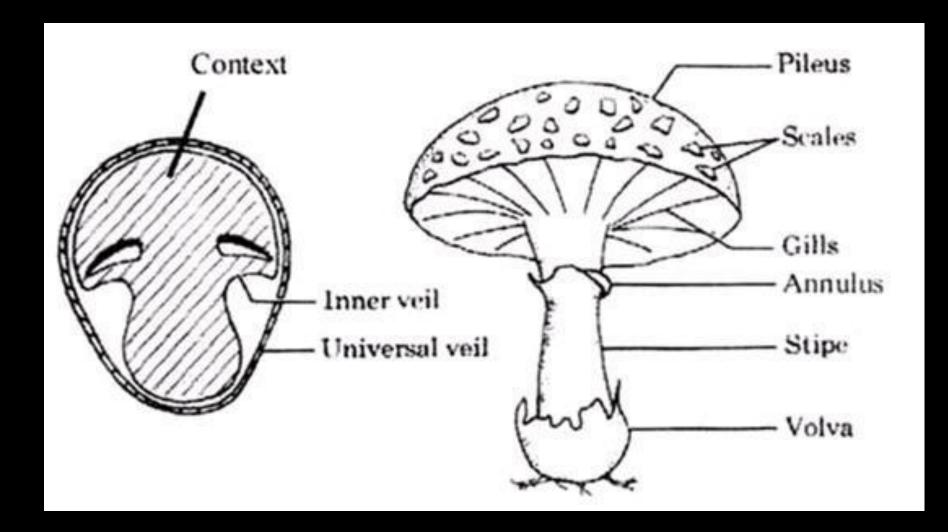
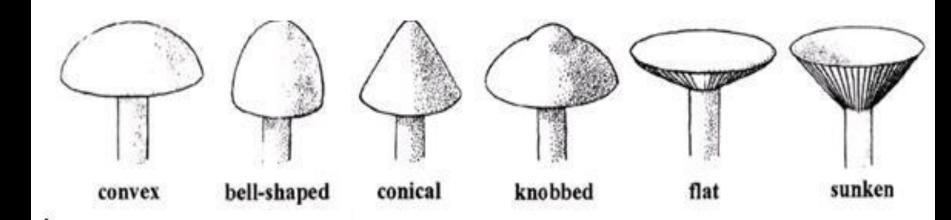
Mushroom

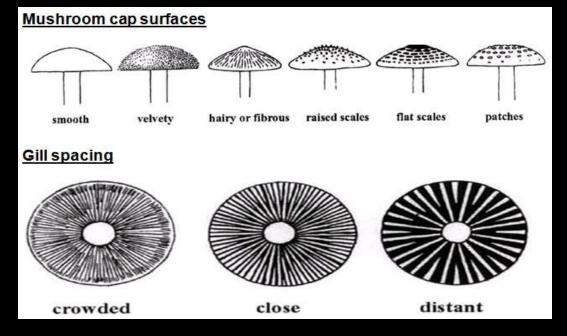
Identification

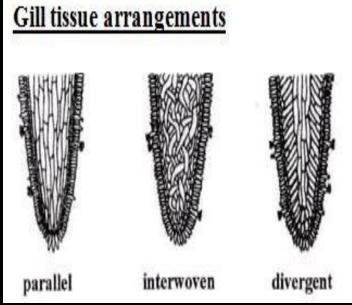
Mushroom morphology



Mushroom cap shapes







Spawn



Spawn and its Production












Identification of Fleshy Fungi



Calocybe





Pleurotus

Volvariella



Lentinulla



Ganoderma



Auricularia



Amanita







Volvariella

Polyporus







Pleurotus

Volvariella

Calocybe



Field trials conducted for the evaluation of strains



Field trials conducted for the evaluation of strains of milk





Phase –I of composting ----- first turning after mixing urea and pile being formed with the help of a Pile Former (1) third turning being given by breaking the heap and adding water (2), picture of a front loader tractor (3) and compost turning machine (4) for mechanical composting









Machinery & Equipments required



Big Autoclave (Horizontal type)

Pressure Cooker:



Boiler



Laminar Flow:



Weighing Machine:



Steel or cemented racks:



BOD Incubators:



Refrigerators:



Wire mesh Tray:



Disease In mushroom








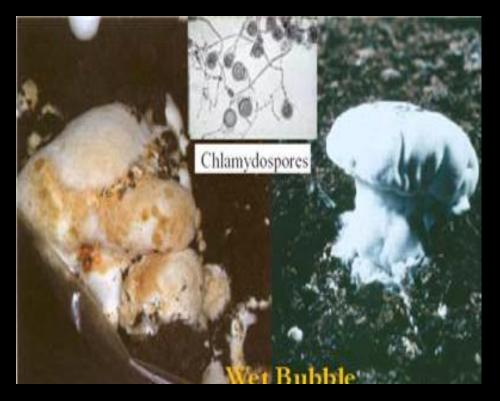


BUBBLE

DRY BUBBLE DISEASE OF MUSHROOMS: (Pathogen: Verticillium fungicola Preuss. Hassebr)

WET BUBBLE DISEASE OF MUSHROOM: (Pathogen: Mycogone perniciosa Magn.)







COBWEB DISEASE OF MUSHROOMS: (Pathogen- Cladobotryum dendroides (Bull: Merat)




Bacterial Diseases of Mushrooms

 1. Bacterial blotch and bacterial pit diseases of white button mushroom:



Medicinal mushroom



Medicinal Products

Agaricusblazei Schizophyllumcommune:

G.lucidum













- www.k8449r.weebly.com
- www.anilrana13014.weebly.com
- Thank you